# Single Step is a new method to calculate breeding values for Dairy breeds

Anders Fogh, Carolina Markey and Terhi Vahlsten November 2022



Mælkeafgiftsfonden



## **Traditional evaluation**

Input:

Phenotype (milk, type score, etc.), y Fixed effects (calving month, etc), fix Pedigree (traditional pedigree), a

Genetic model: y = fix + a + e



### Single step evaluation

Input:

Phenotype (milk, type score, etc.), y Fixed effects (calving month, etc), fix Pedigree (traditional and genomic combined ), t+g

Genetic model: y = fix + (t+g) + e



#### Pedigree in single step

- Combination of traditional and genomic pedigree is difficult
  - Need to be combined optimally
  - Ressource demanding extra calculation time and computer capacity
- Influences genetic trend (inflation) if not done right



#### **Improvement in Single Step**

- Change in combination of traditional and genomic pedigree
- Exclusion of genomic information for animals born before 2009
  - Traditional pedigree and phenotype is kept



## Why change?

- Higher reliability
- Break-down of asumptions = risk of bias
  - Influence on genetic trend



### Time plan

Trait	Actual and expected implementation
Metabolic efficiency in Saved feed	2020
Type traits	November 2022
Claw health	2023
Other traits in NTM	Will follow



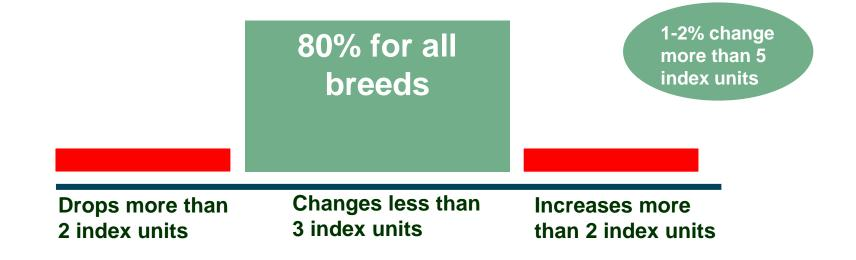
# **Type traits**

- Single traits and combined indices
- Changes depends on animal group and breed



#### **Proven bulls**

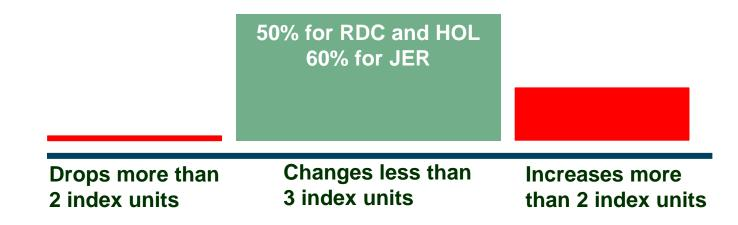
- Almost no changes for all breeds
- Unchanged ranking within birth year
- Bit steeper trend 1-3 index units in 7 years





# Young bulls

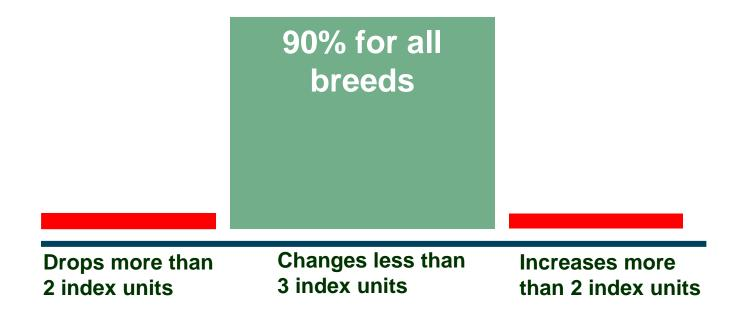
- Minor changes for all breeds
- Minor reranking within birth year
- In general 1-3 index units increase





#### **Non-genotyped females**

- Almost no changes for all breeds
- Unchanged ranking within birth year





### **Genotyped females**

- Minor changes for all breeds
- Minor reranking within birth year
- In general 1-2 index units increase

